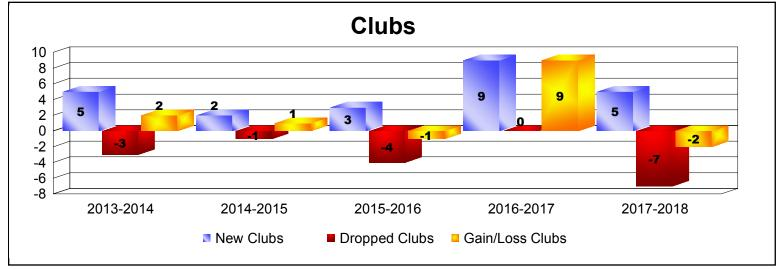
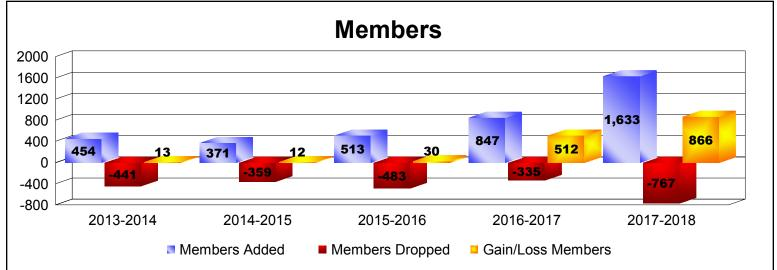
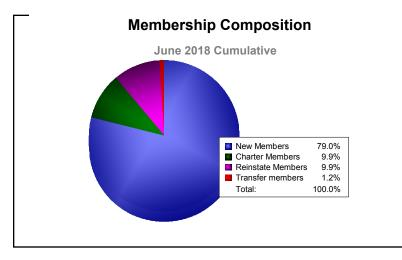
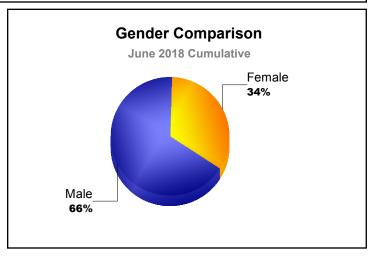
District 324B5 As of June 2018 Cumulative

Year	New Clubs	Dropped Clubs	Gain/ Loss Clubs	New Members	Charter Members	Reinstate Members	Transfer Members	Total Member Added	Total Members Dropped	Gain/ Loss Members
2013-2014	5	-3	2	230	155	65	4	454	-441	13
2014-2015	2	-1	1	267	71	21	12	371	-359	12
2015-2016	3	-4	-1	312	133	50	18	513	-483	30
2016-2017	9	0	9	545	228	67	7	847	-335	512
2017-2018	5	-7	-2	1290	162	162	19	1633	-767	866
Average	5	-3	2	529	150	73	12	764	-477	287









MBR0065 Page 1 of 1 8/27/2018 9:24:17AM